FEATURES

CONTACT



FRAUNHOFER INSTITUTE FOR INDUSTRIAL MATHEMATICS – KAISERSLAUTERN

- Netlist-based input of electronic circuits and control systems
- Hierarchical netlist entry and device modeling by means of subcircuits and behavioral model definitions
- Predefined symbolic model library containing common linear and nonlinear devices
- Enhances modeling language: netlist-based and equationbased modeling
- Automatic circuit equation setup
- Design formula extraction
- Nonlinear simplification techniques for automatic behavioral model generation
- Numerical analyses: AC, noise, pole/zero, DC, DC-transfer, transient analysis
- Graphics functions for common electrical engineering analyses
- Import/Export filters: PSpiceTM, EldoTM import, SaberTM, VHDL-AMS export, SaberTM MAST model templates, schematics from DXF
- High performance MathLink binaries

Fraunhofer-Institut für Techno- und Wirtschaftsmathematik ITWM

Fraunhofer-Platz 1 67663 Kaiserslautern Germany

www.itwm.fraunhofer.de

Contact


Christian Salzig Phone +49(0)631 31600-4572

Dr. Patrick Lang Head of department "System Analysis, Prognosis and Control" Phone +49(0)631 31600-4639


analog.insydes@itwm.fhg.de www.analog-insydes.de

ADDITIVE SOFT- & HARDWARE FÜR TECHNIK & WISSENSCHAFT

INTELLIGENT SYMBOLIC DESIGN SYSTEM FOR ANALOG CIRCUITS



ANALOG INSYDES





Intelligent symbolic design system for analog circuits

Analog Insydes is a Mathematica® application package for modeling, analysis, and design of analog electronic circuits, tailored specifically for industrial applications. Analog Insydes and Mathematica® integrates the following in one environment:

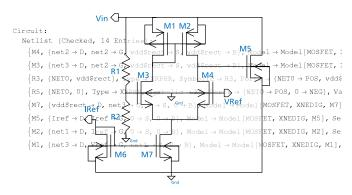
- describe linear and nonlinear circuits and control systems by means of hierarchical netlists
- set up circuit equations from netlists in the frequency and time domain
- compute symbolic transfer functions
- extract approximated symbolic design formulas
- simulate transient responses of nonlinear dynamic circuits
- use powerful reduction methods generating interpretable symbolic expressions
- analyse symbolically and numerically
- visualize your analysis results with custom graphics functions
- import and export netlists and data to commercial circuit simulators
- document your work with text, formulas, and circuit schematics

With its capability to compute approximated symbolic formulas for circuit characteristics, Analog Insydes is the perfect tool to assist designing complex circuits.

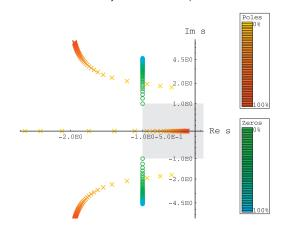
Download a fully functional 30 days demo version at www.analog-insydes.de

Setup, analysis and model order reduction

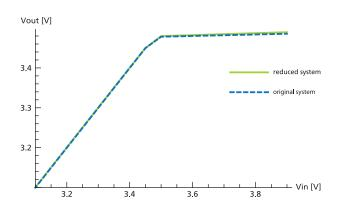
Netlist import and automatic equation setup



Various numerical analyses and result plots



Model order reduction keeping the most significant parameters



Reducing the simulation time

	number of equations	simulation time	absolute error [V]
original system	254	100 %	0.
reduced system	86	6,51 %	0.02

Design formula extraction yields insights into the circuit behavior